

Nicolas Aguzin Chief Executive Officer, HKEX Group Vanessa Lau Group Chief Financial Officer, HKEX Group



Disclaimer

The information contained in this document is for general informational purposes only and does not constitute an offer, solicitation, invitation or recommendation to subscribe for or purchase any securities, or other products or to provide any investment advice or service of any kind. This document is solely intended for distribution to and use by professional investors. This document is not directed at, and is not intended for distribution to or use by, any person or entity in any jurisdiction or country where such distribution or use would be contrary to law or regulation or which would subject Hong Kong Exchanges and Clearing Limited ("HKEX") to any registration requirement within such jurisdiction or country.

This document contains forward-looking statements which are based on the current expectations, estimates, projections, beliefs and assumptions of HKEX about the businesses and the markets in which it and its subsidiaries operate. These forward-looking statements are not guarantees of future performance and are subject to market risk, uncertainties and factors beyond the control of HKEX. Therefore, actual outcomes and returns may differ materially from the assumptions made and the statements contained in this document.

Where this document refers to Shanghai-Hong Kong Stock Connect and/or Shenzhen-Hong Kong Stock Connect (together, the "Stock Connect" programs), please note that currently, access to northbound trading is only available to intermediaries licensed or regulated in Hong Kong; southbound trading is only available to intermediaries licensed or regulated in Mainland China. Direct access to the Stock Connect is not available outside Hong Kong and Mainland China.

Where this document refers to Bond Connect, please note that currently, access to northbound trading is only available to foreign investors that are able to trade onshore bonds on the China Foreign Exchange Trade System & National Interbank Funding Centre.

Although the information contained in this document is obtained or compiled from sources believed to be reliable, HKEX does not guarantee the accuracy, validity, timeliness or completeness of the information or data for any particular purpose, and shall not accept any responsibility for, or be liable for, errors, omissions or other inaccuracies in the information or for the consequences thereof. The information set out in this document is provided on an "as is" and "as available" basis and may be amended or changed. It is not a substitute for professional advice which takes account of your specific circumstances and nothing in this document constitutes legal advice. HKEX shall not be responsible or liable for any loss or damage, directly or indirectly, arising from the use of or reliance upon any information provided in this document.



Agenda

- 01 | 1H 2021 Key Highlights
- 02 | HKEX Group Financial Review
- 03 | Business and Strategic Update
- 04 | Appendix



1H 2021 key highlights

1 | Financial Performance

- Record half-yearly revenue and other income of HK\$10.9bn (+24% YoY) with core business revenue up by 27% YoY, driven by record headline ADT
- Record half-yearly Stock Connect revenue and other income of HK\$1.3bn (+78% YoY)
- Net investment income of HK\$0.8bn (1H 2020: HK\$0.8bn)
- Profit attributable to shareholders at record half-yearly high of HK\$6.6bn (+26% YoY)

2 | Business and Strategy

- Strong IPO market #3 globally by IPO funds raised (HK\$212bn, more than double that of 1H 2020)
- Strong Connect scheme performance record high ADT across all platforms
- Organisational changes announced, aligning ourselves better with the need and success of our customers
- Ongoing market microstructure, technology enhancements and product launches
- LME announced the outcomes of its Discussion Paper on market structure, enhancing the LME's electronic offering and providing greater transparency
- Confirmed on 6 July, launch of FINI to drive post trade efficiency with T+2 IPO settlement cycle, following overwhelming market support





1H 2021: Record financial results

Revenue up 24%, profit up 26% year-on-year

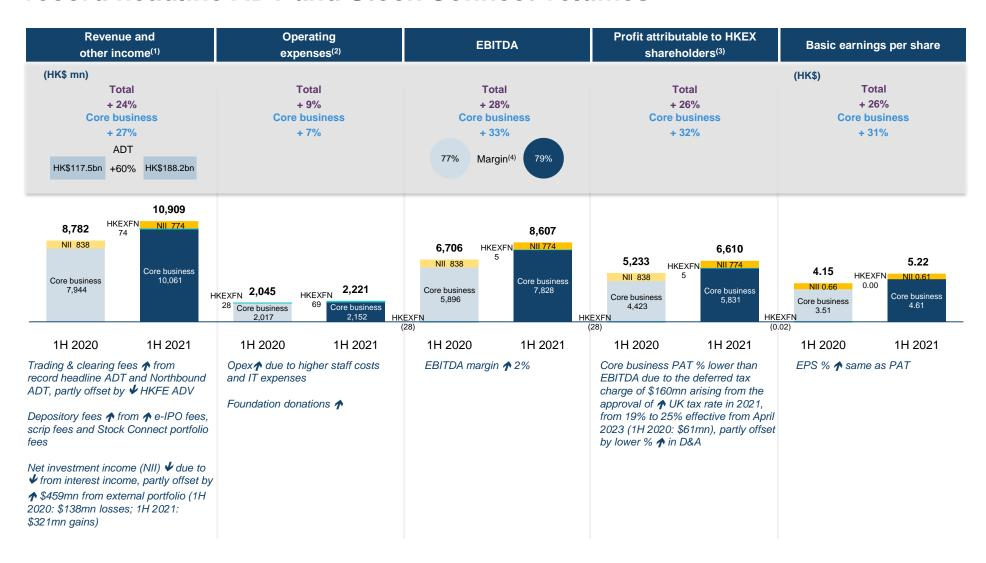
(HK\$)



- 1. All percentage changes are computed based on amounts reported in financial statements
- 2. Represents gross revenue and other income before deducting transaction-related expenses (1H 2020: HK\$31mn; 1H 2021: HK\$81mn)
- 3. Core business revenue represents total revenue and other income, excluding net investment income and HKEX Foundation donation income (1H 2020: Nil; 1H 2021: HK\$74mn)
- 4. EBITDA margin is calculated based on EBITDA divided by revenue and other income less transaction-related expenses

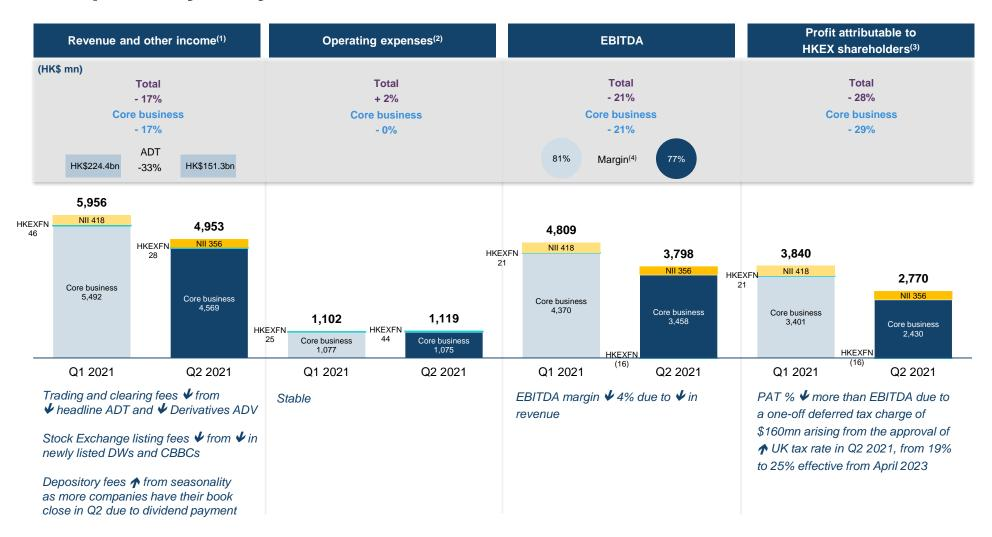


1H 2021 vs 1H 2020: Record half-yearly revenue and profit driven by record headline ADT and Stock Connect volumes



- 1. Represents gross revenue and other income before deducting transaction-related expenses (1H 2020: HK\$31mn; 1H 2021: HK\$81mn)
- 2. Excludes transaction-related expenses, depreciation and amortisation, finance costs, and share of results of joint ventures
- 3. For the purpose of this presentation, tax impact of NII is not considered when calculating the PAT attributable to NII
- 4. EBITDA margin is calculated based on EBITDA divided by revenue and other income less transaction-related expenses

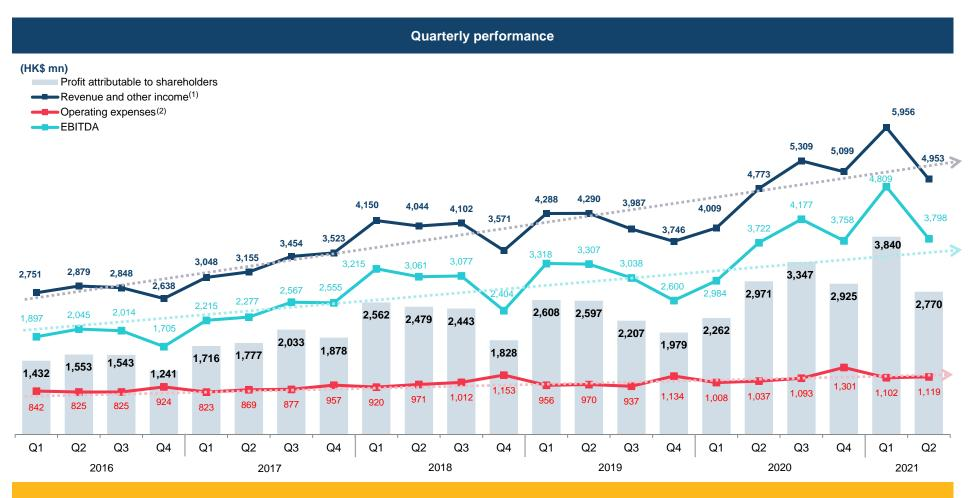
Q2 2021 vs Q1 2021: Q2 results reflect lower ADT and ADV after an exceptionally buoyant Q1



- 1. Represents gross revenue and other income before deducting transaction-related expenses (Q1 2021: HK\$45mn; Q2 2021: HK\$36mn)
- 2. Excludes transaction-related expenses, depreciation and amortisation, finance costs, and share of results of joint ventures
- 3. For the purpose of this presentation, tax impact of NII is not considered when calculating the PAT attributable to NII
- 4. EBITDA margin is calculated based on EBITDA divided by revenue and other income less transaction-related expenses



1H 2021 performance bolstered by record Q1 volumes



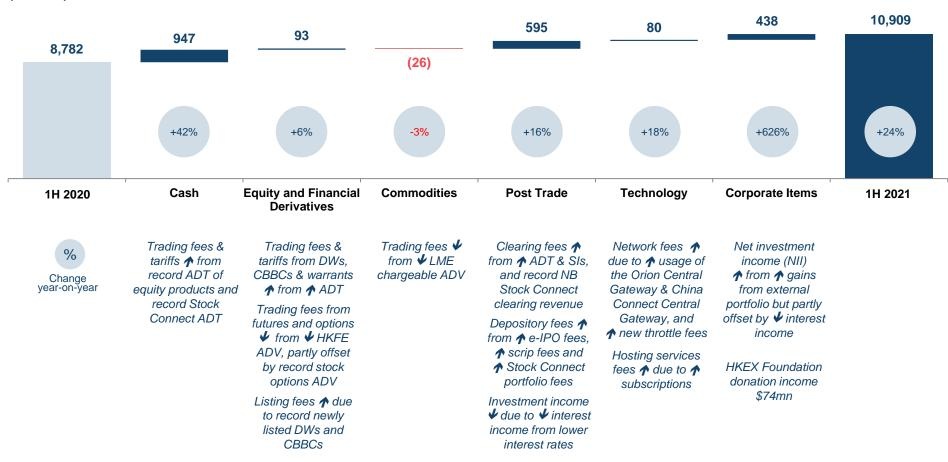
- 1H 2021 results reached record half-yearly high, driven by exceptionally buoyant volumes in Q1
- 1. Represents gross revenue and other income before deducting transaction-related expenses
- 2. Operating expenses exclude transaction-related expenses, depreciation and amortisation, finance costs, share of results of joint ventures, and certain exceptional costs
- 3. Dotted trend lines are illustrative and do not constitute a forward forecast



Cash and Post Trade segments drove higher revenue YoY External portfolio saw gains of \$321mn (vs losses of \$138mn in 1H 2020)

Segmental revenue

(HK\$ mn)



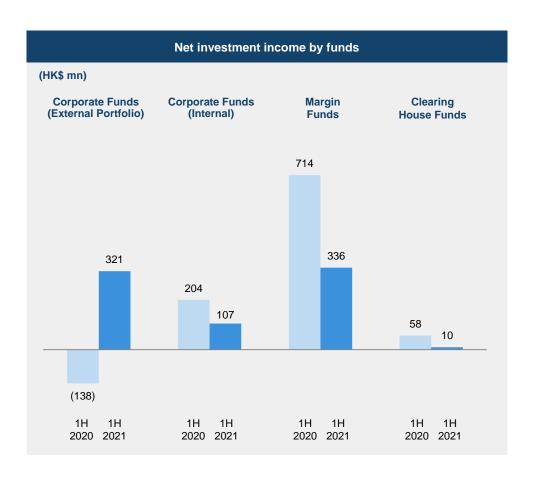
^{1.} Headline ADT up 60% (1H 2020: \$117.5bn; 1H 2021: \$188.2bn); ADT of equity products included under Cash segment up 66% (1H 2020: \$100.0bn; 1H 2021: \$165.8bn); ADT of DWs, CBBCs and warrants included under Equity and Financial Derivatives segment up 28% (1H 2020: \$17.5bn; 1H 2021: \$22.4bn)



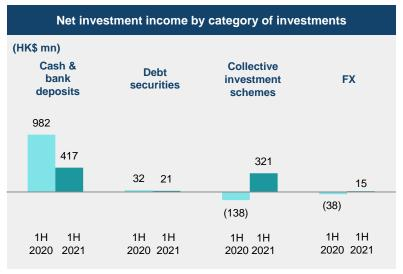
Net investment income impacted by low interest rate environment

1H 2021: \$774mn (1H 2020: \$838mn)

- External portfolio improved performance reflecting market valuations
- Internal funds lower income from reduced interest rates, partly offset by higher fund sizes



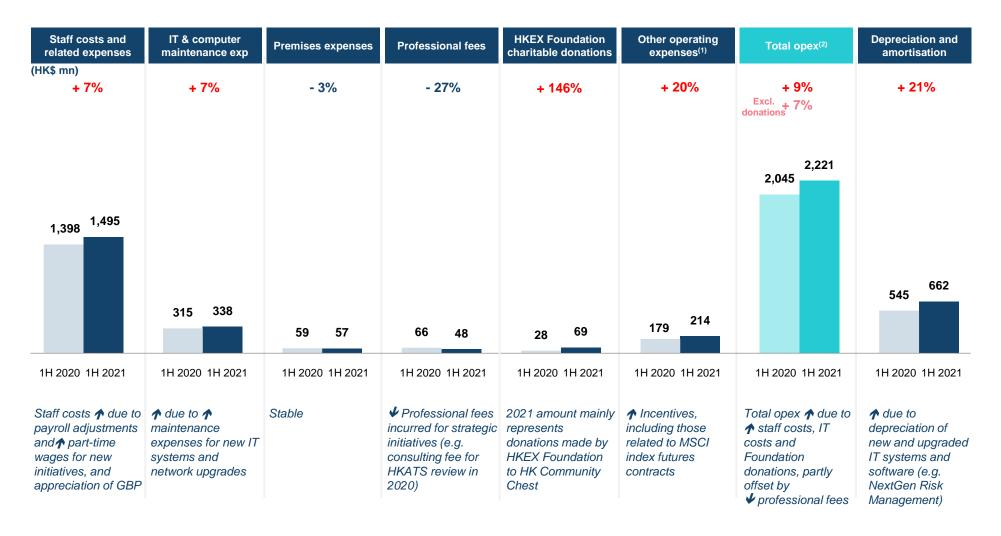






Operating expenses and depreciation & amortisation

Investments in talent and infrastructure



^{2.} Excludes transaction-related expenses, depreciation and amortisation, finance costs, and share of results of joint ventures



^{1.} Includes product marketing and promotion expenses



1 | Business strength and resiliency delivering strong performance

Robust core business performance

- Strong performance in Cash Market, Derivatives and FIC
- Cash Market ADT +60%YoY at HK\$188bn (a record half-yearly high)
- Futures & Options ADV +3%YoY
- LME chargeable ADV -13%YoY; +3% QoQ

Strong momentum in IPO market

- #3 by IPO funds raised (HK\$212bn) with 46 listings, more than doubled 1H 2020, with 92% contributed by new economy and biotech companies
- These 46 new company listings include 4 biotech company listings, 4 secondary listings and 3 listings with WVR structure
- Welcomed the first dual primary listing with WVR structure (XPeng) in July

Half-yearly record highs across all Connect Schemes

- Stock Connect: Record revenue of HK\$1,320mn (+78%YoY); Northbound ADT of RMB114bn (+54%YoY) and Southbound ADT of HK\$48bn (+132%YoY)
- Bond Connect: ADT of RMB27bn (+34%YoY)



2 | 1H 2021 strategic highlights (1/2)

China Anchored

- Expanded Stock Connect underlying inclusion of Shanghai STAR Market A-shares and their corresponding H-shares
- Enhanced Bond Connect more flexible filing arrangements, more choices for FX risk management and new dealer pay model to cater for global investor needs
- Extended China onshore capabilities launch of Guangzhou Futures Exchange; Established HKEX Mainland China Advisory Group and Mainland Market Panel to provide insight and expertise

Globally Connected

- Built IPO attractiveness published a consultation paper on proposals to enhance and streamline the listing regime for overseas issuers; published consultation conclusions on the Main Board Profit requirement, driving market quality
- Broadened product ecosystem multiple new ETPs (including first HK-listed biotech companies focused ETF; first cross-listing ETFs in Hong Kong and Shanghai); Hang Seng Tech Index Options; MSCI China Free Index and MSCI Taiwan Index Options; Mini USD/CNH Futures; 6 new cash settled futures in LME in July; Options on Futures for HSIF and HSCEIF in Q3
- Market microstructure refinements Implemented enhancements of Volatility Control
 Mechanism and Pre-Market Opening Session to Derivatives Market; reduced fee exemption for
 ETP market makers while introduced fee waiver for fixed-income ETPs; launched
 Familiarisation Programme by phases for NextGen Risk Management (NGRM); LME published
 the outcomes of its discussion paper on market structure



2 | 1H 2021 strategic highlights (2/2)

Technology Empowered

- Streamlined IPO subscription and settlement cycle Confirmed launch of FINI, after receiving overwhelming support for the proposals, reducing the settlement cycle from T+5 to T+2
- Automated and streamlined post trade work flow for Northbound Stock Connect launched pilot program with market participants in June, targeting launch in 2022
- Enhanced business operational efficiencies ongoing deployment of technologies across HKEX businesses; HKEX RPA team won the BluePrism's APAC Pinnacle award, highest honour at its annual Customer Excellence Awards

Embedding sustainability within our business and markets

- Built sustainable finance ecosystem a total of 67 sustainable-focused products were displayed on STAGE as of end of 1H 2021. There were 42 green/ESG-related bond listings raising a total of HK\$124bn (vs 4 listings raising HK\$10bn in 1H 2020)
- Enhanced Corporate Governance Code published a consultation paper outlining proposed enhancement to corporate governance standards among listed issuers in Hong Kong, specifically in the areas of director independence, diversity and ESG
- LME continued to progress its sustainability roadmap LMEpassport, an online service
 helping participants meet the LME's responsible sourcing requirements to launch in Q3;
 Announced a funding partnership with charities, tackling child labour and children's rights issues
 in mining communities in July
- HKEX Foundation scaling impact with HKEX Charity Partnership Programme; renewed commitment with another \$20 million allocation for 2021



3 | Initial thoughts from CEO in his 12th week

Macro Context

- Global geopolitical landscape continues to be complex and uncertain
- More connections not less are needed. Hong Kong will continue to play a key role as an IFC and "Super Connector"
- Global investors have been increasing their exposures in Asia & China, yet are still underinvested

Leverage our core strengths

Increase market attractiveness

Create customer centric culture

- China remains our core differentiator; continue to leverage our competitive advantages and play to our strength to facilitate the growth aspirations of Chinese companies and the investment needs of the significant untapped pools of Chinese capital:
 - Enhance and expand our Connect Programmes
 - Explore emerging opportunities across the value chain of fastgrowing China capital markets, including GBA
- Promoting new progressive ways of doing business and improve market quality and attractiveness:
 - Introduce technology empowered solutions to modernise our market structure (e.g. FINI, Synapse)
 - Enhance our listing regimes and maintain position as IPO market of choice
 - Develop diversified products across asset classes
- Tap into key mega trends in the post-COVID world, such as ESG, data and alternative asset classes
- Organisation changes will better align ourselves with our customers' success
- Building upon our operational, technological and people excellence: driving accountability and performance through collaboration, innovation and empowerment
- Investing in talent, skills and technology

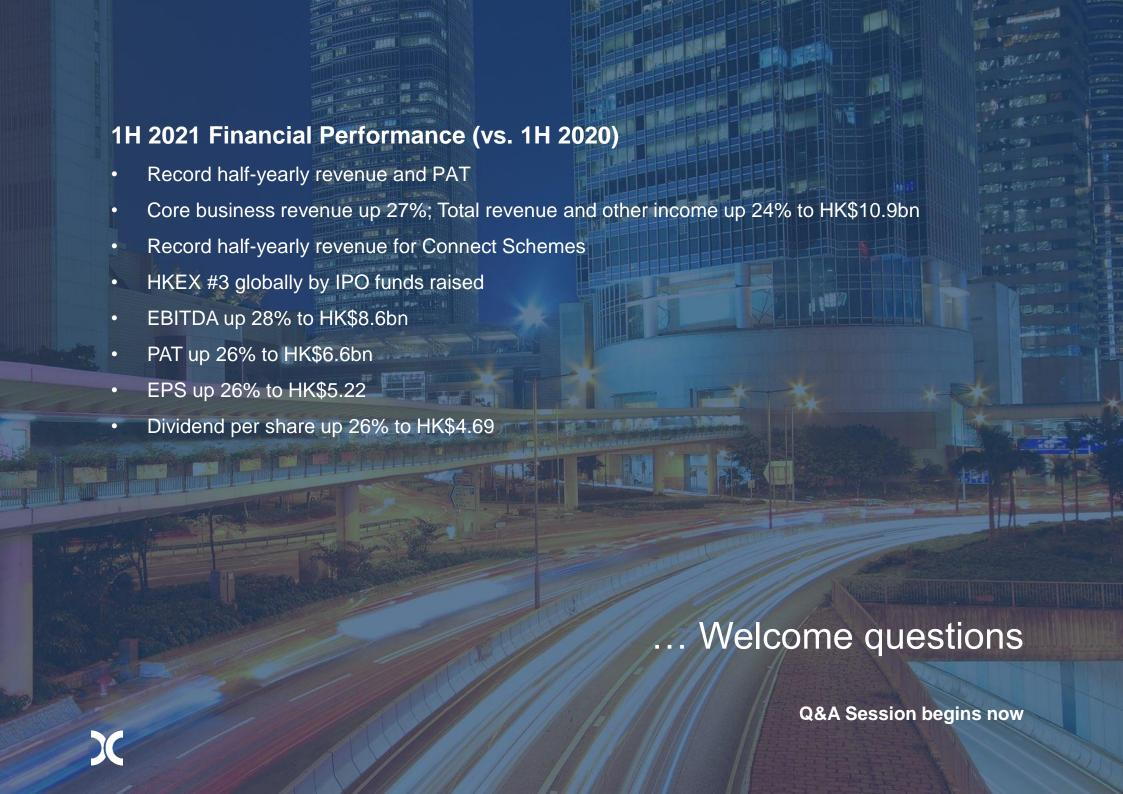
Positioning HKEX as the "Market of the Future"



Looking ahead

- ➤ HKEX had record 1H ADT in 2021 with an exceptionally buoyant Q1, while trading volume in Q2 and the start of Q3 returned to similar levels as 2H 2020
- > Stock Connect continues to perform well and provide a strong revenue stream: record half-yearly revenue with robust volume; China's economic growth will continue to support liquidity
- Strong momentum in Hong Kong's IPO market driven by homecoming, biotech and increased interest from tech IPOs
- Increasing vaccinations levels provides for cautious optimism, but the surge in Delta variant of COVID-19 cases could affect economic recovery
- ➤ Low interest rate environment will continue to negatively impact investment income, while pace of macroeconomic recovery and rising US inflation could impact returns on the external investment portfolio
- Continued focus on strong execution of strategy, good cost discipline, investment in technology, talent and risk management and customer-centricity will ensure we are well placed for the opportunities and challenges ahead







Financial highlights – Income Statement

(HK\$ mn, unless stated otherwise)	1H 2021	% of Revenue & Other Income	1H 2020	% of Revenue & Other Income	YoY Change
Results					
Revenue and other income	10,909	100%	8,782	100%	24%
Less: Transaction-related expenses	(81)	(1%)	(31)	(0%)	161%
Revenue and other income less transaction-related expenses	10,828	99%	8,751	100%	24%
Operating expenses	(2,221)	(20%)	(2,045)	(23%)	9%
EBITDA	8,607	79%	6,706	76%	28%
Depreciation and amortisation	(662)	(6%)	(545)	(6%)	21%
Operating profit	7,945	73%	6,161	70%	29%
Finance costs and share of results of joint ventures	(39)	(0%)	(57)	(1%)	(32%)
Profit before taxation	7,906	73%	6,104	70%	30%
Taxation	(1,317)	(12%)	(870)	(10%)	51%
Loss/(profit) attributable to non-controlling interests	21	0%	(1)	(0%)	N/A
Profit attributable to HKEX shareholders	6,610	61%	5,233	60%	26%
Сарех	536	_	519		3%
Basic earnings per share	HK\$5.22		HK\$4.15		26%
Headline ADT on the Stock Exchange	HK\$188.2 bn		HK\$117.5 bn		60%

^{1. %} does not add up due to roundings.



Performance by operating segment

HK\$ mn	Cash	Equity & Financial Derivatives	Commodities	Post Trade	Technology	Corporate Items	Group 1H 2021	Group 1H 2020
Revenue and other income	3,200	1,731	723	4,224	523	508	10,909	8,782
% of Group Total	29%	16%	6%	39%	5%	5%	100%	100%
Less: Transaction-related expenses	-	(63)	-	(18)	-	-	(81)	(31)
Revenue and other income less transaction-related expenses	3,200	1,668	723	4,206	523	508	10,828	8,751
Operating expenses	(305)	(337)	(324)	(446)	(148)	(661)	(2,221)	(2,045)
EBITDA	2,895	1,331	399	3,760	375	(153)	8,607	6,706
% of Group Total	34%	15%	5%	44%	4%	(2%)	100%	100%
EBITDA margin ⁽¹⁾	90%	80%	55%	89%	72%	N/A	79%	77%
Depreciation and amortisation	(80)	(69)	(171)	(163)	(39)	(140)	(662)	(545)
Finance costs	(6)	(6)	(4)	(33)	(1)	(27)	(77)	(96)
Share of results of joint ventures	38	-	-	-	-	-	38	39
Profit before taxation	2,847	1,256	224	3,564	335	(320)	7,906	6,104

^{1.} EBITDA margin is calculated based on EBITDA divided by revenue and other income less transaction-related expenses.

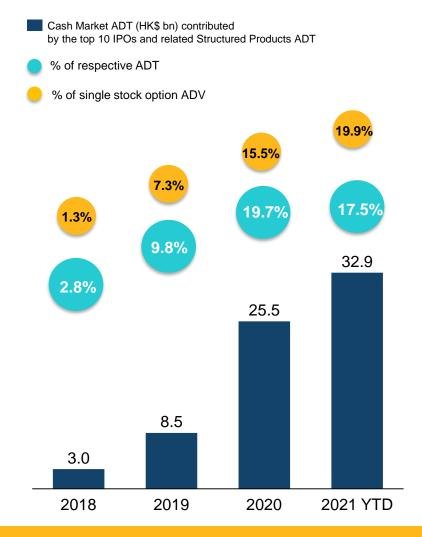


Top 10 IPOs contributing to increased trading activity

Top 10 IPOs since Jan 2018

Rank	Stock Name	IPO date	IPO size (HK\$bn)
1	BABA - SW	26/11/2019	101.20
2	CHINA TOWER - H	08/08/2018	58.80
3	KUAISHOU - W	05/02/2021	48.30
4	BUD APAC	30/09/2019	45.08
5	XIAOMI - W	09/07/2018	42.61
6	JD - SW	18/06/2020	34.56
7	MEITUAN - W	20/09/2018	33.14
8	JD HEALTH	08/12/2020	31.00
9	JD LOGISTICS	28/05/2021	28.27
10	NTES - S	11/06/2020	24.26

Rising contribution to volumes from Top 10 IPOs

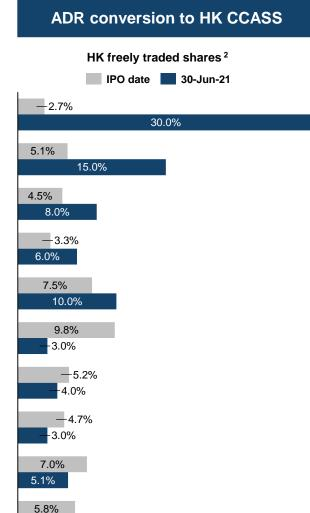


In 2021 1H, 18% of cash ADT and 20% of single stock option ADV were contributed by the top 10 IPOs since 2018



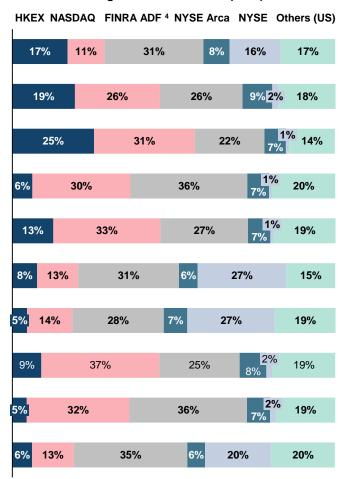
Continuous ADR conversion and trading migration from secondary listings











Source: HKEX, FactSet, as of 30 Jun 2021

HUAZHU - S3

NEW ORIENTAL - S

1. Ranked by market cap (Total: 14 as of 30 Jun 2021)

136.1

129.5

2. Based on total CCASS balance deducting the balance of main custodian bank as reference

22/09/2020

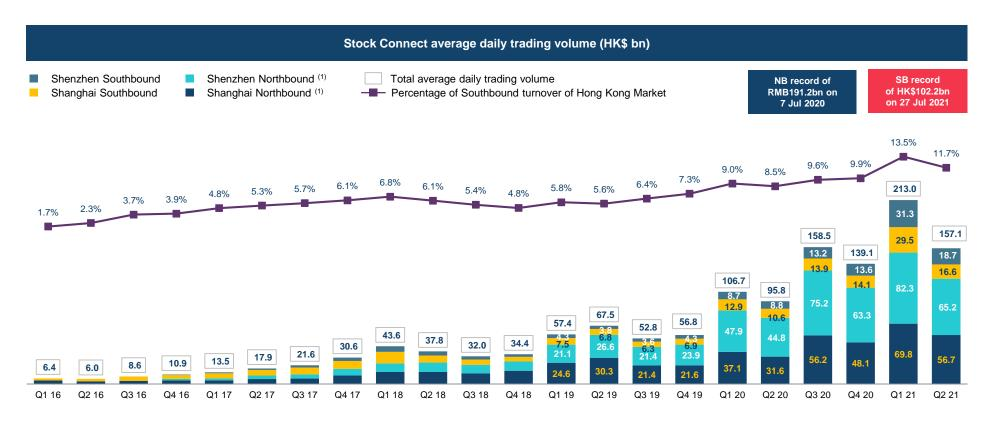
09/11/2020

9.0%

- 3. Huazhu's latest ADR conversion to HK shares is dated as of 15 Jul 2021 since a share split of ordinary shares (1 sub-divided into 10) has been effective since 29 Jun 2021 which affects the disclosure from CCASS
- 4. FINRA ADF is an equity trading facility created by a self-regulatory organization FINRA. The ADF provides members with a facility for the display of quotations, the reporting of trades, and the comparison of trades such as dark pool trading.

Stock Connect – trading trends

Stock Connect generated record revenue of \$1,320mn in 1H 2021, 78% higher than 1H 2020 (\$743mn)



Stock Connect Northbound and Southbound Trading ADT reached RMB114.4bn and \$48.1bn respectively in 1H 2021

Stock Connect revenue continued to set record highs, reaching 12% of the Group's total revenue and other income in 1H 2021 (FY 2020: 10%; 1H 2020: 8%)

Source: HKEX, SSE and SZSE data

- 1. Northbound (NB) trading is conducted in RMB; the NB figures in the chart are converted to HKD based on the month-end exchange rate.
- 2. May not add up due to roundings



